RIGOL Data Sheet

DS1000E, DS1000D Series Digital Oscilloscopes

DS1102E, DS1052E, DS1102D, DS1052D

Product Overview

DS1000E, DS1000D series are kinds of economical digital oscilloscope with high-performance.

DS1000E series are designed with dual channels and 1 external trigger channel.

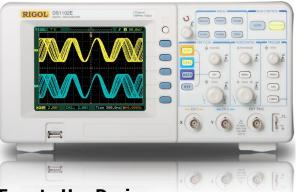
DS1000D series are designed with dual channels and 1 external trigger channel as well as 16 channels logic analyzer.

Applications

- Electronic Circuit Test
- Circuit Functional Test
- Logical Relation Between Singals Verification
- Circuit of Mixed Signal Test
- Education & Training

Main Features

- Dual analog channels and 16 channels logic analyzer, 100MHz maximum bandwidth, 1GSa/s maximum real-time Sample rate and 25GSa/s maximum equivalent Sample rate
- 5.6 inch and 64 k TFT LCD make the waveform displays more clear and vivid
- Abundant trigger types: Edge, Pulse Width, Video, Slope, Alternate, Pattern and Duration
- Unique adjustable trigger sensitivity enables to meet different demands
- Enable to measure 20 types of wave parameters and track measurements via cursor automatically
- Unique waveform record and replay



Easy to Use Design

- Built-in help menu enables information getting more convenient
- Multiple Language User Interface, support Chinese & English input
- Support U disk and local files storage
- Waveform intensity can be adjusted
- To display a signal automatically by AUTO
- Pop-up menu makes it easy to read and use

function

- Fine delayed scan function
- Built-in FFT function, hold practical digital filters
- Pass/Fail detection function enables to output testing results
- Math operations available to multiple waves
- Powerful PC application software UltraScope
- Standard configuration interface: USB Device, USB Host, RS-232 and support U disk storage and PictBridge print standards
- The new function "Key Lock" can meet the needs of industrial production
- Support for remote command control

Feb. 2010 RIGOL Technologies, Inc.

Automatically Measure 20 Wave Parameters



Automatic measure

Multiple Trigger



DS1000E, DS1000D series oscilloscopes provide 20 types of wave parameters for automatically measuring, which contains 10 Voltage and 10 Time parameters.

In cursor mode, users can easily measure by moving cursor. Besides, 3 types of cursor measurement are optional: Manual, Track and Auto.

Cursor Measure

FFT cursor measure

Both DS1000E and DS1000D series contain abundant triggers:

- Edge trigger, Pulse Width trigger, Video trigger, Slope trigger
- Alternate trigger, Pattern trigger (DS1000D), Duration trigger • (DS1000D)

Especially the duration trigger is a new type from perfect combination of patten and pulse width trigger. Unique function of adjustable trigger sensitivity is good for filtering possible noise from signal in order to avoid false triggers.

Pattern trigger

16 Channels Logic Analyzer

Being equipped with 16 channels logic analyzer, DS1000D series mixed signal oscilloscopes achieve mixed signal measure coordinating with 2 analog channels.

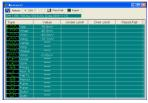
Each channel can be turned on or off independently, or in groups of 8(D7-D0 and D15-D8); also, you can set waveform size and threshold types or change the display position on screen for digital channel.

Waveform Recording

In virtue of waveform recording function from DS1000E and DS1000D, not only the outputs from two channels could be recorded, but also the waves outputted by Pass/Fail test could be easily recorded. Totally, up to 1000 frames of waves are available to record. Besides, users can analyze waves according to reall or save transient waves so as to get more exact datum.

Pass/Fail Testing

The Pass/Fail function monitors the changes of signals by comparing whether the input signal is within the pre-defined mask. The testing results not only can be displayed on screen or output by isolated pass/fail port, but also can be alarmed according to turn on system sound.



Measurement window



Key Lock function

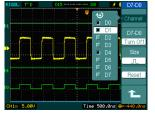
UltraScope Software

RIGOL provides powerful PC application software: UltraScope, which enables to: Capture and measure wave; Perform local or remote operation; Save waves as ".bmp" format; Save files as ".txt" or ".xls" format; Print waveforms.

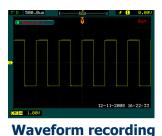
Key Lock

This function is widely used in most productions. All keys are locked except F1 to F5 and MENU ON/OFF in this mode.

To lock the keyboard, use menu; to unlock, correct code has to be input. Also, you can reset a new code if necessary.



Digital channels setup





Pass/Fail testing

Specifications

All specifications apply to DS1000E, DS1000D Series Oscilloscopes unless where noted. To come up to these specifications, two conditions must be met firstly:

- The instrument must have been operated continuously for 30 minutes under the specified operating temperature.
- Do perform Self-Calibration operation through the Utility menu if the range of operating temperature variations up to or more than 5°C.

NOTE: All specifications are guaranteed unless where marked "typical".

Specifications

Bandwidth									
DS1102E	DS1052E			DS1102D		DS1052D			
100MHz	50MHz			100MHz		50MH	Z		
Acquisition				•					
Sample Modes	Real-Time Sample			Equivalent Sample					
Sample Rate	1GSa/s, 200MSa/		[1]	DS1102X		DS1052X			
				25GSa/s		10GSa/s			
Averages				lisplayed one time while all the channels finish N be selectable from 2, 4, 8, 16, 32, 64, 128 and 256					
Inputs									
Input Coupling			DC, AC, GND						
· · · ·	Input Impedance		1M Ω ±2%, the input capacity is 18pF±3pF						
Probe Attenuation Factor	Probe Attenuation Factors			1X, 5X, 10X, 50X, 100X, 500X,1000X					
Maximum Input Voltago		400V (DC+AC Peak, 1M Ω input impedance)							
Maximum Input Voltage		40V (DC-		+AC Peak) ^[1]					
Time Delay between Channel (typical)		500	500ps						
Horizontal									
Sample Rate Range		Real-Time: 13.65Sa/s-1GSa/s							
		Equivalent: 13.65Sa/s-25GSa/s							
Waveform Interpolation	Sin(>		-						
		Channel Mode		ample rate	Memory D (normal)	epth	Memory Depth (long memory)		
		Single channel		GSa/s	16kpts		N.A.		
Record Length	-	Single channel		00MSa/s ⁻ lower	16kpts		1Mpts		
		Dual channel		00MSa/s ⁻ lower	8kpts		N.A.		
		Dual channel		50MSa/s ⁻ lower	8kpts		512kpts		
Scanning Speed Range (Sec/div)	5ns/	2ns/div~50s/div, DS1102X 5ns/div~50s/div, DS1052X 1-2-5 Sequence							
Sample Rate and Delay Time Accuracy	±50	±50ppm (any interval ≥1ms)							
Delta Time Measurement Accuracy (Full Bandwidth)	-	Single: $\pm(1 \text{ Sample interval} + 50ppm \times reading + 0.6 ns)$ >16 averages: $\pm(1\text{ Sample interval} + 50ppm \times reading + 0.4 ns)$							
Vertical									

8-bit resolution, all channels sample simultaneously ^[2] 2mV/div~10V/div (at the input terminal connecting to BNC) Maximum input voltage on analog channel CAT I 300Vrms, 1000Vpk; instantaneous overvoltage 1000Vpk				
±40V (250mV/div~10V/div) ±2V (2mV/div~245mV/div)				
100MHz (DS1102D,DS1102E) 50MHz (DS1052D, DS1052E)				
100MHz (DS1102D, DS1102E) 50MHz (DS1052D, DS1052E)				
20MHz				
≤5Hz (at input BNC)				
<3.5ns, <7ns, respectively at 100MHz, 50MHz				
2mV/div-5mV/div: ±4% (In Normal or Average acquisition mode) 10mV/div-10V/div: ±3% (In Normal or Average acquisition mode)				
When vertical displacement is zero, and N \geq 16: \pm (DC Gain Accuracy×reading+0.1div+1mV) When vertical displacement is not zero, and N \geq 16: \pm [DC Gain Accuracy×(reading+vertical displacement)+(1% of vertical displacement) + 0.2div] When vertical scale is between 2mV/div and 245mV/div, add 2mV more for setting value. When vertical scale is between 250mV/div and 10V/div, add 50mV more for setting value.				
Under same setting and condition, the voltage difference (\triangle V) between any two points in the waves coming from the average of more than 16 waves have been acquired: ±(DC Gain Accuracy×reading + 0.05 div)				
0.1div~1.0div (adjustable)				
Internal ±6 divisions from center of screen				
EXT $\pm 1.2V$ Internal $\pm (0.2 \operatorname{div} \times)/(\operatorname{div})(\pm 4 \operatorname{divisions} \text{ from contor of screen})$				
Internal $\pm (0.3 \text{div} \times \text{V/div})(\pm 4 \text{ divisions from center of screen})$ EXT $\pm (6\% \text{ of setting} + 200 \text{ mV})$				
In Normal mode: pre-trigger (memory depth/ 2*Sample rate), delayed trigger 1s In Slow Scan mode: pre-trigger 6div, delayed trigger 6div				
500ns~1.5s				
When input signal frequency ≥50Hz				
Rising, Falling, Rising + Falling				
(>, <, =) Positive pulse width, $(>, <, =)$ Negative pulse width				

Video Trigger					
Video Standard		Support for standard NTSC, PAL and SECAM broadcast systems. Line			
Line Frequency		number range: 1~525 (NTSC) and 1~625 (PAL/SECAM)			
Slope Trigger					
Trigger Condition		(>, <, =) Positive slope, $(>, <, =)$ Negative slope			
Time Setting		20ns~10s			
Alternate Trigge	r				
Trigger on CH1		Edge, Pulse Width, Video, Slope			
Trigger on CH2		Edge, Pulse Width, Video, Slope			
Pattern Trigger ^{[1}	1]				
Pattern Type		D0~D15 select H, L, X, 五, 王			
Duration Trigger	[1]				
Pattern Type		D0~D15 select H, L, X			
Qualifier		>, <, =			
Time Setting		20ns~10s			
Measurements					
		Voltage difference between cursors (ΔV)			
	Manual	Time difference between cursors (ΔT)			
Cursor		Reciprocal of ΔT in Hertz (1/ ΔT)			
	Track	Voltage value for Y-axis waveform			
		Time value for X-axis waveform			
	Auto	Cursors are visible when measure automatically			
	Vpp, Vam	o, Vmax, Vmin, Vtop, Vbase, Vavg, Vrms, Overshoot, Preshoot, Freq,			
Auto Measure	Period, Rise Time, Fall Time, +Width, -Width, +Duty, -Duty, Delay1				
	Delay1→2	t			
Bomarks:					

 Remarks:

 [1]
 For DS1000D Series;

 [2]
 Only one channel is available when the Sample rate is 1GSa/s.

General Specifications

Display					
Display Type	5.7inch. (145mm) diagonal TFT Liquid Crystal Display				
Display Resolution	320 horizontal ×RGB×234 vertical pixels				
Display Color	64k color				
Display Contrast (typical)	150:1				
Backlight Brightness (typical)	300 nit				
Probe Compensator Output					
Output Voltage (typical)	Approximately 3Vpp (peak to peak value)				
Frequency (typical)	1kHz				
Power Supply					
Supply Voltage	100 ~ 240VAC _{RMS} , 45~440Hz, CAT II				
Power Consumption	Less than 50W				
Fuse	2A, T level, 250 V				
Environmental					
Ambient Temperature	Operating 10°C ~ 40°C				
	Non-operating -20° C ~ $+60^{\circ}$ C				
Cooling Method	forced cooling by fan				
Humidity	below +35°C: ≤90% relative humidity				
	+35℃~ +40℃: ≤60% relative humidity				
Altitude	Operating at 3,000 m or below				
	Non-operating at 15,000 m or below				
Mechanical	1				
	Width	303mm			
Dimensions	Height	154mm			
	Depth	133mm			
Weight	Without package	2.3kg			
_	Packaged	3.5kg			
IP Protection					
IP2X					
Calibration Interval					
The recommended calibration in	iterval is one year				

Ordering Information

Name of Product

RIGOL DS1000E, DS1000D series oscilloscopes

Standard Accessories

- Probe×2 (1.5m), (1:1 or 10:1 adjustable) Passive Probes
- A Power Cord that fits the standard of destination country
- A USB Cable
- A Data Cable (DS1000D series)
- An Active Logic Head (DS1000D series)
- 20 Logic Testing Nips (DS1000D series)
- 20 Logic Testing leads (DS1000D series)
- A CD-ROM (including User's Guide and Application Software)
- A Quick Guide

Optional Accessories

- BNC Cable
- USB Data Cable
- RS232 Cable
- USB-GPIB Adapter
- DS1000E, DS1000D soft carrying case

Warranty

Thank you for choosing RIGOL products!

RIGOL Technologies, Inc. warrants that this product will be free from defects in materials and workmanship from the date of shipment. If a product proved defective within the respective period, **RIGOL** will provide repair or replacement as described in the complete warranty statement.

For the copy of complete warranty statement or maintenance, please contact with your nearest **RIGOL** sales and service office.

RIGOL do not provide any other warranty items except the one being provided by this summary and the warranty statement. The warranty items include but not being subjected to the hint guarantee items related to tradable characteristic and any particular purpose. **RIGOL** will not take any responsibility in cases regarding to indirect, particular and ensuing damage.

Contact Us

If you have any problem or requirement during using our products, please contact **RIGOL** Technologies, Inc. or the local distributors.

Domestic: Please call

Tel: (86-10) 8070 6688 Fax: (86-10) 8070 5070

Service & Support Hotline: 800 810 0002

9:00 am -5: 00 pm from Monday to Friday

Or by e-mail: service@rigol.com

Or mail to: **RIGOL** Technologies, Inc. 156# CaiHe Village, ShaHe Town, ChangPing District, Beijing, China Post Code: 102206

Overseas: Contact the local **RIGOL** distributors or sales office. For the latest product information and service, visit our website: <u>http://www.rigolna.com</u>